BOSCH ME7.4.4 PSA

plugin 397


The lay-by pins are placed in the lower part of the ECU.



DIRECT CONNECTION

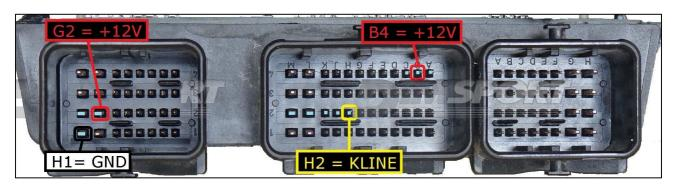
In order to connect to the ECU use the CABLE F32GN037C. Make sure that the POWER led (red) on Trasdata is ON.

| COLORE FILO WIRE COLOUR | | DESCRIZIONE DESCRIPTION |
|----------------------------|-------------------|--|
| | ROSSO RED | POSITIVO DIRETTO POWER BATTERY |
| | ARANCIO ORANGE | POSITIVO SOTTO QUADRO POWER SWITCH ON |
| | NERO BLACK | MASSA GND |
| | GIALLO YELLOW | KLINE |
| | VERDE GREEN | CAN LOW |
| | BIANCO WHITE | ICAN HIGH |
| | GRIGIO GREY | POL4 BOOT |
| | BLU BLUE | POL5 CNF1 |
| | | TENSIONE PROG. PROG. VOLTAGE |
| | MARRONE BROWN | RESET |



BOSCH ME7.4.4 PSA


ECU CONNECTOR



BOOT CONNECTION

Connect the GREY wire of the cable F32GN037C as described here below:

| COLORE FILO WIRE COLOUR | DESCRIZIONE DESCRIPTION | |
|----------------------------|----------------------------|--|
| GRIGIO GREY | POL4 BOOT | |



BOSCH ME7.4.4 PSA

