
plugin 1731









DIRECT CONNECTION

In order to connect to the ECU use the CABLE F32GN037C/D. Make sure that the POWER led (red) on Trasdata is ON.

COLORE FILO WIRE COLOUR	DESCRIZIONE DESCRIPTION
ROSSO RED	POSITIVO DIRETTO POWER BATTERY
ARANCIO ORANGE	POSITIVO SOTTO QUADRO POWER SWITCH ON
NERO BLACK	MASSA GND
GIALLO YELLOW	KLINE
VERDE GREEN	CAN LOW
BIANCO WHYTE	CAN HIGH
GRIGIO GREY	POL4 BOOT
BLU BLUE	POL5 CNF1
	IO TENSIONE PROG. Y PROG. VOLTAGE
MARRONE GREY	RESET



ECU CONNECTOR



BOOT/CNF1 CONNECTION

WARNING: in order to read&write properly the ECU it is necessary to perform a LINK, remove it before placing back the ECU into the vehicle.

Connect the GREY and BLUE wires of the cable F32GN037C/D as described here below

ORE FILO E COLOUR	DESCRIZIONE DESCRIPTION	
GRIGIO GREY	POL4 BOOT	
BLU BLUE	POL5 CNF1	

