
## MARELLI 4CM/4CF/5CM/4GM/4DM/4CW


## plugin 337-380-393-423-426-444-674



#### **DIRECT CONNECTION**


In order to connect to the ECU use the CABLE F32GN037C/D. Make sure that the POWER led (red) on Trasdata is ON.

COLORE FILO WIRE COLOUR		DESCRIZIONE DESCRIPTION	
	ROSSO RED	POSITIVO DIRETTO POWER BATTERY	
	ARANCIO ORANGE	POSITIVO SOTTO QUADRO POWER SWITCH ON	
8	NERO BLACK	MASSA GND	
	GIALLO YELLOW	KLINE	
	VERDE GREEN	CAN LOW	
	BIANCO WHITE	CAN HIGH	
	GRIGIO GREY	POL4 BOOT	
	BLU BLUE	POL5 CNF1	
		TENSIONE PROG. PROG. VOLTAGE	
	MARRONE BROWN	RESET <sup>®</sup>	



# MARELLI 4CM/4CF/5CM/4GM/4DM/4CW

### **ECU CONNECTOR**



### **BOOT CONNECTION**

Connect the GREY wire of the cable F32GN037C/D as described here below :

COLORE FILO WIRE COLOUR		DESCRIZIONE DESCRIPTION	
	GRIGIO GREY	POL4 BOOT	



# MARELLI 4CM/4CF/5CM/4GM/4DM/4CW