
plugin 18




ECU CONNECTOR


In order to connect to the ECU use the CABLE F32GN037C. Make sure that the POWER led (red) on Trasdata is ON. For the DIMA KIT use the same connections.

COLORE FILO WIRE COLOUR	DESCRIZIONE DESCRIPTION	
ROSSO RED	POSITIVO DIRETTO POWER BATTERY	
ARANCIO ORANGE	POSITIVO SOTTO QUADRO POWER SWITCH ON	
NERO BLACK	MASSA GND	
GIALLO YELLOW	KLINE	
VERDE GREEN	CAN LOW	
BIANCO WHITE	CAN HIGH	
GRIGIO GREY	POL4 BOOT	F32GH037C
BLU BLUE	POL5 CNF1	Personal A
VIOLA/GRIGI PURPLE/GREY	D TENSIONE PROG. PROG. VOLTAGE	- SHARMS
MARRONE BROWN	RESET	




DIRECT CONNECTION with SIEMENS F34NTA06 adapter





DIMA CONNECTION with SIEMENS F34DM003+F34DM004 adapters



4 N M C

