
plugin **1087**



WARNING!

In order to work properly, it is necessary to retrieve the security password which will be saved in the tool and used when you enter in BOOT mode. This operation must be performed the first time you work on the ECU only.



SSM CONNECTION

In order to use the SSM connection it is necessary to use both the ANALOG PORT and the DIGITAL PORT of the Trasdata.

LOOSE WIRES SSM CONNECTION

Connect the F32GN037 cable to the **ANALOG PORT** Connect the F34NTA18 cable to the **DIGITAL PORT**

F34NTA18



ECU CONNECTOR

In order to connect to the ECU use the cable F32GN037C. Make sure that the POWER led (red) on Trasdata is ON.


COLORE FILO WIRE COLOUR	DESCRIZIONE DESCRIPTION	
ROSSO RED	POSITIVO DIRETTO POWER BATTERY	
ARANCIO ORANGE	POSITIVO SOTTO QUADRO POWER SWITCH ON	
NERO BLACK	MASSA GND	
GIALLO YELLOW	KLINE	
VERDE GREEN	CAN LOW	
BIANCO WHITE	CAN HIGH	
GRIGIO GREY	POL4 BOOT	F32G1037C
BLU BLUE	POL5 CNF1	
	TENSIONE PROG. PROG. VOLTAGE	- CHANGE
MARRONE BROWN	RESET	

SSM CONNECTION

SSM connection is required for the first time only to recover the PW used during the reading and writing operations, after it is not necessary any longer.

Connect the F34NTA18 flat cable to the SSM S1 & SSM S2 pins.

PIN / Colore PIN / Coulor	DESCRIZIONE DESCRIPTION
	SSM_S1
	SSM_S2



After the correct reading of the password you can open the ECU and perform the connections for the BOOT mode.




ECU CONNECTOR

In order to connect to the ECU use the cable F32GN037C. Make sure that the POWER led (red) on Trasdata is ON.

COLORE FILO WIRE COLOUR		DESCRIZIONE DESCRIPTION	
	ROSSO RED	POSITIVO DIRETTO POWER BATTERY	
	ARANCIO ORANGE	POSITIVO SOTTO QUADRO POWER SWITCH ON	
	NERO BLACK	MASSA GND	
	GIALLO YELLOW	KLINE	
	VERDE GREEN	CAN LOW	
	BIANCO WHITE	CAN HIGH	
	GRIGIO GREY	POL4 BOOT	
	BLU BLUE	POL5 CNF1	
		TENSIONE PROG. PROG. VOLTAGE	
	MARRONE BROWN	RESET [®]	





BOOT&CNF1 DIRECT CONNECTION

Connect the GREY&BLUE wires of the cable F32GN037C as described here below:

COLORE FILO WIRE COLOUR		DESCRIZIONE DESCRIPTION	
	GRIGIO GREY	POL4 BOOT	
	BLU BLUE	POL5 CNF1	

